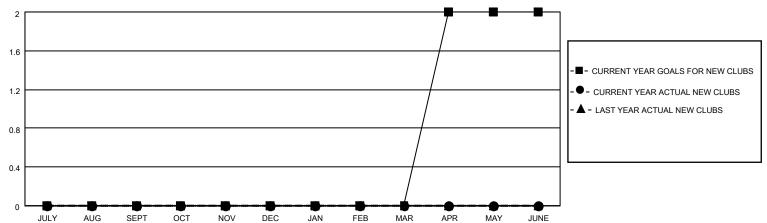
## MONTHLY MEMBERSHIP PROGRESS REPORT

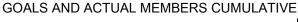
## **LOCATION NEW ZEALAND**

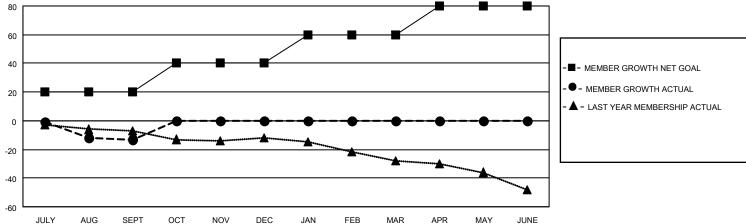
## District 202 J

Clubs				Members			
RESULTS FOR 2021-2022				RESULTS FOR 2021-2022			
QUARTER	NEW CLUB GOAL	NEW CLUBS	DROPPED CLUBS	QUARTER MEMI	BER GROWTH NET GOAL	MEMBER GROWTH ACTUAL	DROPPED MEMBERS ACTUAL (including transfers)
JULY/AUG/SEPT	0	0	0	JULY/AUG/SEPT	20	17	28
OCT/NOV/DEC	0	0	0	OCT/NOV/DEC	20	0	0
JAN/FEB/MAR	0	0	0	JAN/FEB/MAR	20	0	0
APR/MAY/JUNE	2	0	0	APR/MAY/JUNE	20	0	0

## GOALS AND ACTUAL NEW CLUBS CUMULATIVE







DROPPED CLUBS: 0		6 CLUBS OF 33 ADDED 1 OR MORE NEW MEMBERS	GENDER DISTRIBUTION		
		MORE NEW MEMBERS	MALE	893 (74.98%)	
			FEMALE	298 (25.02%)	
DROPPED MEMBERS			NON BINARY	0 (0.00%)	
			PREFER NOT TO ANSWER	0 (0.00%)	
DECEASED	9				
CLUB CANCELLED	0	CLICK HERE FOR CUMULATIVE	TOTAL FAMILY UNIT MEMBERS 44		
OTHER	19	MEMBERSHIP DATA			
TOTAL	28		FAMILY MEMBERS PAYING HALF DUES 22		

Results as of: 9/30/2021